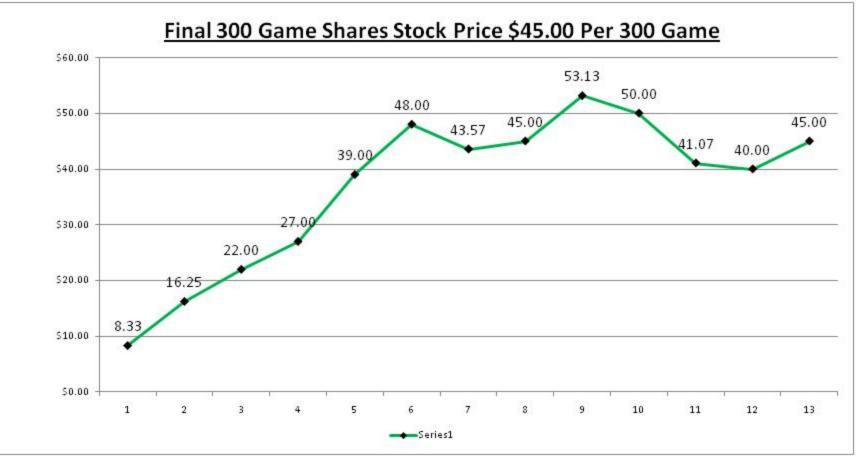
	0105	<u> Бт. Ратту'</u>			RESU	<u>_TS</u>	<u>300 Game Sl</u>		
Handicap Prize Fund	MA 000 00		Prize Fund \$1 per:				<u>Name</u>	<u>300's</u>	lotal \$ Shares \$
146-\$20 Entries @ \$11 167-\$25 Entries @ \$15	\$1,606.00 \$2,505.00		ndicap Prize Fund: urnament Bracket:	\$4,279.00 \$380.00	Linea	ge & Expences \$2,783.00	Brian Valenta Mike Skowronski	2 2	90 90
<u>8-\$35 Entries @ \$21</u>	\$2,505.00 \$168.00		ares: 144 @ \$5 =:			ψ 2 ,700.00	Eric Martin	2	90
321 Total Entries:	\$4,279.00		Total Prize Fund:				Warren Friedl	2	90
Name	Score	Place	Prize List	300 Shares	Tourny Bracket	Total Won	Ryan Lubash	1	45
Brian Valenta	868	1st Hcap	\$1,000.00	\$90.00	\$25.00	\$1,115.00	Scott Kaszubski	1	45
Warren Friedl	863	2nd Hcap	\$500.00	\$90.00	<i>423.00</i>	\$590.00	Ed Moores	1	45
Todd Gorman	838	3rd Hcap	\$300.00	\$0.00		\$300.00	Tiger Tony Tanet	1	45
Dave Siokos	832	4th Hcap	\$250.00	\$45.00		\$295.00	Nick Rodriguez	1	45
Jason Mulvihill	826	5th Hcap	\$200.00	\$0.00	\$10.00	\$210.00	Tom Seliger	1	45
Eric Martin	817	6th Hcap	\$175.00	\$90.00	\$35.00	\$300.00	Dave Siokos	1	45
Mike Skowronski	814	7th Hcap	\$150.00	\$90.00	<i>\</i>	\$240.00	Jim Latta	1	45
Shannon Margulin	802	8th Hcap	\$140.00	\$0.00		\$140.00	Totals:	16	\$720.00
Michael Saksa	801	9th Hcap	\$130.00	\$0.00		\$130.00		10	<i></i>
Ron Sellers	800	10th Hcap	\$120.00	\$0.00		\$120.00			
Jon Metcalfe (Y)	798	11th Hcap	\$120.00	\$0.00		\$110.00			
Ryan Lubash	798	12th Hcap	\$110.00	\$0.00 \$45.00		\$150.00			
Tom Seliger	786	1st Scratch	\$103.00	\$45.00 \$45.00		\$146.00		~	
Tim Chambers	783	T-13th Hcap	\$97.00	\$43.00 \$0.00		\$97.00			
Gregg Schmied	783	T-13th Hcap	\$97.00	\$0.00		\$97.00 \$97.00	> n		
Kelleigh Williams	780	15th Hcap	\$93.00	\$0.00		\$93.00			
Sean Jackson	773	16th Hcap	\$90.00	\$0.00	\$50.00	\$140.00	PA		
Phil Braghini	768	17th Hcap	\$90.00	\$0.00	330.00	\$85.00			
Nick Rodriguez	767	18th Hcap	\$80.00	\$45.00		\$125.00	_		
Curt Jensen	766	19th Hcap	\$75.00	\$45.00		\$75.00			
Karl Marx	760	2nd Scratch	\$71.00	\$0.00		\$73.00	All Youth Bowle	vrc */V)	cashing will
Ryan Delby	759	T-20th Hcap	\$65.00	\$0.00		\$65.00	receive Prize M		•
Rodney Meyer	759	T-20th Hcap	\$65.00	\$0.00 \$0.00		\$65.00	form of Scholar	•	
Eric Floyhar	758	3rd Scratch	\$51.00	\$0.00		\$53.00 \$51.00	the USBC SMAF	-	-
John Williams	758	22nd Hcap	\$50.00	\$0.00 \$0.00		\$50.00	LITE USBC SIVIAR	TPIOg	Idili
Michael Hudson		23rd Hcap	\$45.00	\$0.00		-	Thank you to all t	hat nar	ticipated
Susan Schlink	756	24th hcap	\$40.00	\$0.00	\$10.00	\$43.00 \$50.00			
Jim Latta	752	25th Hcap	\$40.00	\$0.00 \$45.00	310.00	\$80.00	Results are also pos www.BowlSta		
Ed Moores	751	26th Hcap	\$32.00	\$45.00 \$45.00	\$35.00	\$112.00	Thanks,	iuusi.	<u>com</u>
Derek Skievaski	750	4th Scratch	\$31.00	\$43.00	\$25.00	\$56.00	Shaun Ciesiels	ki	
Jason Jarvis	730	27th Hcap	\$30.00	\$0.00	323.00	\$30.00	General Manager		
Lisa Gulick	747	27th Hcap 28th Hcap	\$28.00	\$0.00 \$0.00		\$28.00	General Manager		
Michelle Saksa	745	29th Hcap	\$26.00	\$0.00 \$0.00		\$28.00			
Ryan McCoy (Y)	736	5th Scratch	\$25.00	\$0.00 \$0.00		\$25.00	UPCOMING T		AMENTS
Melvin Herrell		30th Hcap	\$25.00	\$0.00 \$0.00	\$25.00	\$25.00 \$49.00			
	740 737			\$0.00 \$0.00	\$25.00 \$10.00		King of the Hill Frid		
William Rybarczyk		T-31st Hcap	\$21.00 \$21.00		\$10.00	\$31.00 \$66.00			No Tap) April 18-26
Scott Kaszubski	737	T-31st Hcap		\$45.00		\$66.00 \$22.00	Stardust III League		
Zach Maciejewski (Y) Ron Vania	733	6th Scratch 7th Scratch	\$22.00	\$0.00		\$22.00 \$20.00	40 Frame Game To		
Ben Vania Tigor Tony Tonot	729	7th Scratch	\$20.00	\$0.00 \$45.00	¢2Ε 00	\$20.00 \$80.00	10 Game Strike Sho		
Tiger Tony Tanet	724	59th Hcap	\$0.00	\$45.00	\$35.00	\$80.00	Thanksgiving 9 Pin	-	
John Pitner	659	159th Hcap	\$0.00	\$0.00	\$25.00	\$25.00	US Open Qualifier -		
Scot West	647	184th Hcap	\$0.00	\$0.00	\$10.00	\$10.00	Valentine's Team D		
Terry Verhaeren	658	160th Hcap	\$0.00	\$0.00	\$10.00	\$10.00	St. Patty's 9 Pin No	Тар - Ма	arch
Jerry Cotton	649	181st Hcap	\$0.00	\$0.00	\$10.00	\$10.00			
Darrell Richmond	664	144th Hcap	\$0.00	\$0.00	\$25.00	\$25.00			
Keith Younker	654	170th Hcap	\$0.00	\$0.00	\$10.00	\$10.00			
Carol Payne Linda Scherer	671 630	131st Hcap 211th Hcap	\$0.00 \$0.00	\$0.00 \$0.00	\$10.00 \$20.00	\$10.00 \$20.00			
	n ∢(1)		SIL DO		S /11 I/I				



2010 St. Pathy's 9 Pin No Tap Stardust Bowl III Dyer, IN Tournament Results

Sunday 6:00 pm

	T	unco	C	<u>1011</u>	rnament(Results						Tetel	upen
	Tourn Day Out				A	HDCP		2	2	Total		HDCP
1	Pay Out \$1000.00	868	1	Name Brian Valenta	232	0	-1- 268	<u>-2-</u> 300	<u>-3-</u> 300	868	HDCP 0	868
2	\$500.00	863	12	Warren Friedl 2	232	ő	263	300	300	863	ŏ	863
3	\$300.00	838										838
			12	Todd Gorman 2	150	45	231	259	213	703	135	
4	\$250.00	832		Dave Siokos 2	212	0	245	287	300	832	0	832
5	\$200.00	826	5	Jason Mulvihill 4	175	22	259	278	223	760	66	826
6	\$175.00	817	3	Eric Martin	230	0	263	300	254	817	0	817
7	\$150.00	814		Mike Skowronski	219	0	230	284	300	814	0	814
8	\$140.00	802		Shannon Margulin 2	143	51	239	199	211	649	153	802
9	\$130.00	801	11	Michael Saksa 4	212	0	275	242	284	801	0	801
10	\$120.00	800	13	Ronnie Sellers 2	184	14	195	297	266	758	42	800
11	\$110.00	798	11	Jon Metcalfe 2	166	30	240	242	226	708	90	798
12	\$105.00	789	1	Ryan Lubash	221	0	300	223	266	789	0	789
13	\$101.00	786	11	Tom Seliger	209	0	300	208	278	786	0	786
14		785		Eric Martin 2	230	0	231	278	276	785	0	785
15	\$97.00	783	5	Tim Chambers	204	0	251	256	276	783	0	783
16	\$97.00	783	7	Gregg Schmied 2	233	0	211	275	297	783	0	783
17		782		Jason Mulvihill 2	175	22	231	229	256	716	66	782
18	\$93.00	780		Kelleigh Williams	200	0	278	228	274	780	0	780
19	\$90.00	773	10	Sean Jackson	204	0	220	278	275	773	0	773
20		770	12	Sean Jackson 3	204	0	252	241	277	770	0	770
21		769	9	Brian Valenta 2	232	0	264	231	274	769	0	769
22	\$85.00	768	10	Phil Braghini	164	32	196	245	231	672	96	768
23	\$80.00	767	10	Nick Rodriguez 2	193	6	300	183	266	749	18	767
24	\$75.00	766	9	Curt Jensen 3	237	0	246	252	268	766	0	766
25		761	12	Dave Siokos 3	212	0	254	242	265	761	0	761
26	\$71.00	760	3	Karl Marx	207	0	209	285	266	760	0	760
27	\$65.00	759	5	Ryan Delby	196	3	232	276	242	750	9	759
28	\$65.00	759	10	Rodney Meyer	170	27	231	172	275	678	81	759
29	\$50.00	758	5	John Williams	185	13	251	234	234	719	39	758
30	\$51.00	758	5	Eric Floyhar	234	0	261	278	219	758	0	758
31	\$45.00	757	13	Michael Hudson	180	18	190	264	249	703	54	757
32	\$40.00	756	10	Susan Schlink 2	177	20	243	244	209	696	60	756
33		755	12	Gregg Schmied 4	220	0	250	239	266	755	0	755
34	\$35.00	752	11	Jim Latta 2	225	0	234	218	300	752	0	752
35	\$32.00	751	7	Ed Moores	245	0	243	277	231	751	0	751
36	\$31.00	750	10	Dekek Skievaski	214	0	244	244	262	750	0	750
37		748		Karl Marx 3	207	0	245	278	225	748	0	748
38	\$30.00	747	12	Jason Jarvis	173	24	241	266	168	675	72	747
39	•	746		Mike Skowronski 2	219	0	254	192	300	746	0	746
40	\$28.00	745		Lisa Gulick	187	11	244	234	234	712	33	745
41		744		Nick Rodriguez	193	6	253	207	266	726	18	744
42	\$26.00	742		Michele Saksa 2	129	63	168	155	230	553	189	742
43		741	11	Eric Martin 4	230	õ	213	228	300	741	0	741
44	\$24.00	740		Melvin Herrell	177	20	278	197	205	680	60	740
45		739		Shannon Margulin 3	143	51	185	158	243	586	153	739
46		739		Shannon Margulin	143	51	229	227	130	586	153	739
47	\$21.00	737	12	Will Rybarczyk	191	8	234	256	223	713	24	737
48	\$21.00	737	7	Scott Kaszubski	193	6	300	217	202	719	18	737
49	\$25.00	736	9	Ryan McCoy	235		221	252	263	736	0	736
50	\$22.00	733		Zach Maciejewski Y	235	ő	261	232	263	733	ŏ	733
50	<i>\$</i> 22.00	730		Allison Sellers 02	185							
03/24/201	0 6:39 pm Page 1	1016	15	Alison Selicis VZ	100	13	200 Tora	200 c-2006 by	CDE Soft	ware licens	J9 red to Shau	730 n Clesielski

2010 St. Patty's 9 Pin No Tap

	Tourn HDCP Pay Out Total		id Name	Ave	HDCP	-1-	-2-	-3-	Total	Total HDCP	HDCP Total
52	730		John Melby 2	 156	39	244	214	155	613	117	730
53	\$20.00 729	9	Ben Vania	201	0	209	264	256	729	0	729
54	728	13	Tim Bane	223	0	212	275	241	728	0	728
55	728	8	Bob Svilar	192	7	214	231	262	707	21	728
56	727	13	Ashlee Parojcic	182	16	213	243	223	679	48	727
57	726	10	Brandon Warren	151	44	217	174	203	594	132	726
58	725	11	Denise Martin	164	32	207	218	204	629	96	725
59	724		Tiger Tony Tanet 5	191	8	175	300	225	700	24	724
60	723		Timm Sieber 2	226	0	266	232	225	723	0	723
61	723		Ashley Bollenbacher 2	178	19	238	219	209	666	57	723
62	720		Ken O'Neal	137	56	153	225	174	552	168	720
63	719		Jim Bednarczyk	201	0	255	242	222	719	0	719
64	716		Rich Kozora 2	212	0	232	229	255	716	0	716
65	716		Ed Moores	245	0	241	300	175	716	0	716
66	715		Jim Latta	225	0	217	253	245	715	0	715
67	714		Kevin Mikalouski Dobert Hillard	220	0	225	232 229	257	714	0	714
68	713		Robert Hillard James Andrade	190	9	215		242	686	27	713
69 70	712 712		James Andrade Rich Fisher	168	28 20	265	213 236	150	628	84 60	712 712
70	712	_	Rich Fisher Ron Simmons	177 192	20	240 229	236	176 238	652 690	21	711
72	711		Jon Metcalfe	166	30	257	190	174	621	90	711
73	711		Eric Martin 3	230	0	220	235	256	711	90	711
74	709		Gregg Schmied 3	220	ŏ	264	224	221	709	ŏ	709
75	708	_	Ron Sellers	184	14	265	214	187	666	42	708
76	708		Amy Wierzbicki 2	149	45	149	210	214	573	135	708
77	708		Warren Friedl	216	0	213	218	277	708	0	708
78	708		Danny Balog Y	164	32	222	189	201	612	96	708
79	707		Keith Younker 4	203	0	197	245	265	707	õ	707
80	707		Devon Whitted	186	12	223	216	232	671	36	707
81	707	12	Justin Klyczek 2	199	0	270	253	184	707	0	707
82	706		Angela Herrell	144	50	167	146	243	556	150	706
83	706		Bill Rush	162	34	204	242	158	604	102	706
84	705	9	Dave Krueger 3	222	0	238	239	228	705	0	705
85	702	6	Jamere Smith	136	57	206	137	188	531	171	702
86	700	5	Shawn Leavy 2	199	0	253	212	235	700	0	700
87	699	8	Cody West Y	162	34	238	189	170	597	102	699
88	698	11	Karl Marx 2	207	0	156	264	278	698	0	698
89	698		Keith Younker	203	0	200	234	264	698	0	698
90	698		Andrew Seanz	0	0	285	245	168	698	0	698
91	698		Josh Bailey	209	0	246	247	205	698	0	698
92	697		Michael Mulvihill 3	170	27	174	231	211	616	81	697
93	695		Todd Gorman	150	45	160	149	251	560	135	695
94	695		Sean Jackson 2	204	0	233	260	202	695	0	695
95	695	-	Michael Mulvihill	170	27	196	230	188	614	81	695
96	692		Michael Robinson	185	13	242	185	226	653	39	692
97	692		Frank Bewley	201	0	202	247	243	692	0	692
98	692		Ryan Duncan 3 Baul Cadainaki	180	18	206	210	222	638	54	692
99 100	691		Paul Gadzinski	202	0 67	274	196	221	691	201	691
100	691		Matthew Hill Mike Forre	125		171	172	147	490	201	691
101 102	690 689		Mike Ferro Amanda Feledy	229 128	0 64	208 171	235 180	247 146	690 497	0 192	690 689
102	687		Amanda Feledy	208	04	242	243	202	497 687	192	687
103	687		Nathan Maciejewski 3 Y Dan Hynek	208 186	12	242	243 185	198	651	36	687
			Keith Younker 3	203	0						
03/24/2010	687 6:39 pm Page 2 of 6	9	Neith Fouriker 3	203	U	201 Tbra	c-2006 by	CDE Soft	ware licens	ed to Shau	687 In Clesielski

2010 St. Patty's 9 Pin No Tap

112 683 13 Tm Chambers 2 204 0 239 233 211 683 0 683 113 682 10 Jeff Dorsch 143 51 193 182 682 0 683 115 6779 8 Mark Kobus 158 37 190 222 256 586 111 679 5 588 111 679 5 588 111 679 177 6 Dave Krueger 2 222 0 228 209 242 679 0 677 116 6779 9 Jeff Yatsko 185 172 226 640 19 677 5 672 170 677 677 677 677 677 7 7 7 184 18 189 234 183 122 674 14 14 197 158 278 633 42 675 122 677 7 Vincent Genna 184 14 197 158 627 15 142 674 </th <th></th> <th></th> <th></th> <th></th> <th>2010 30.1</th> <th>any sorn</th> <th></th> <th></th> <th></th> <th></th> <th></th> <th></th> <th></th> <th>rugeo</th>					2010 30.1	any sorn								rugeo
100 667 12 Jerry Brann 3 232 0 265 206 216 687 0 687 0 687 0 687 0 687 0 687 0 687 0 687 1 0 12 685 6 Kein Rush 211 0 233 215 688 13 684 6 Guy Hendricks 154 411 167 170 204 561 123 688 113 682 10 Jerty Park 144 161 177 120 245 161 123 688 11 679 173 688 111 679 171 679 6 Dave Krueger 2 222 0 224 256 162 680 163 679 9 177 679 6 Dave Krueger 2 220 0 228 209 242 268 62 15 677 17 17 679 9 1								IDOD		•	•	T-4-1		
107 686 10 Dave Siskos 212 0 190 218 278 686 0 686 108 685 6 Kevin Rush 211 0 230 252 685 0 686 109 685 1 Brent Tomczak 143 51 191 159 182 532 153 648 110 684 6 Gayle Pischner 133 158 114 161 197 152 510 174 648 112 683 13 Tim Chambers 2 204 0 239 233 211 683 0 683 683 0 683 168 168 183 198 529 157 683 116 677 167 677 17 677 9 Tim Sacs 2 187 11 199 250 197 648 13 248 172 267 677 677 15 77 15 77 15 77 17 17 677 9 17 184 </th <th>400</th> <th>Pay Out</th> <th></th>	400	Pay Out												
108 686 6 Kevin Rush 211 0 230 252 265 0 685 1 109 686 I Brent Tomczak 143 51 191 195 182 523 153 686 111 684 6 Judy Hendricks 154 411 167 170 224 561 123 683 113 682 10 Jeft Dorsch 143 51 193 138 198 529 153 683 114 660 9 Ryan Allender 233 242 256 162 680 0 680 166 680 166 680 166 680 167 9 177 677 9 Mark Kobus 185 137 190 222 165 682 167 9 677 9 167 9 177 7 168 677 9 177 17 677 9 177 18 180 181 187 178 186 181 167 167<					-			-						
109 686 1 Brent Tomczak 143 51 191 152 52 153 685 110 684 6 Judy Hendricks 154 411 187 170 204 561 123 686 112 683 13 Tim Chambers 2 204 0 239 233 214 683 0 683 113 682 10 Jeff Dirsch 143 51 193 138 189 529 153 682 114 680 9 Ryan Allender 233 0 242 256 868 10 660 680 115 677 Mark Kobus 158 154 71 19 925 197 646 33 677 10 677 10 677 9 677 10 677 12 675 14 149 141 197 125 674 167 677 16 674 167 17 667 18 189 142 172 14674 677								-						
110 684 8. Gayle Pischner 135 58 161 197 152 510 174 684 111 682 10 Jeff Dorsch 143 51 193 138 88 529 153 662 114 680 P, An Allender 233 0 242 256 182 680 0 680 115 6779 R Mark Kobus 158 37 190 222 126 586 111 679 6 0 640 36 677 116 679 9 Jeff Yatsko 185 172 220 640 39 677 118 677 9 Jefr K Ibyhar 2 200 185 244 248 621 54 677 120 677 7 Nice Nichwihl 170 152 258 612 645 189 624 448 161 674 154 674 163 33 344 675 17 Vincent Genna 184 14 197														
111 684 6 Judy Hendricks 154 41 187 170 483 10 683 10 683 10 683 10 683 10 683 10 683 10 683 10 683 10 683 10 683 10 683 11 683 10 683 11 683 10 683 11 683 11 683 11 683 11 683 11 683 11 687 8 Mark Kobus 158 71 11 19 220 124 646 33 679 9 677 11 199 250 194 253 662 15 677 11 10 10 11 107 10 11 108 11 107 10 111 108 111 <td></td> <td></td> <td></td> <td>-</td> <td></td>				-										
112 683 13 Tm Chambers 2 204 0 239 233 211 683 0 683 113 682 10 Jeff Dorsch 143 51 193 182 680 0 680 115 679 8 Mark Kobus 158 37 190 222 156 568 111 679 5 568 111 679 5 568 111 679 177 6 Dave Krueger 2 222 0 228 209 242 679 0 677 118 679 9 Jeff Yatsko 185 122 676 14 677 5 167 7 677 677 677 677 677 677 7 677 677 7 17 176 678 8 18 18 18 18 18 18 18 18 18 18 18 19 251 194 56 18 674 16 674 16 167 17 10 1674					•									
113 662 10 Jeff Dorsch 143 51 193 138 182 529 153 662 114 660 9 Ryan Alender 233 0 242 256 182 680 0 680 115 679 8 Mark Kobus 158 37 180 222 156 668 111 679 116 679 9 Jeff Yatsko 185 13 248 172 220 640 39 679 118 679 9 Jeff Yatsko 185 13 248 172 220 640 39 677 120 677 9 Eric Floyhar 2 230 0 185 244 248 671 651 677 187 671 833 42 675 12 Michelleskasa 129 63 435 426 674 674 674 674 674 674 674 674 674 674 674 674 674 674 674 674 674<					-									684
114 680 9 Ryan Allender 233 0 242 256 680 10 680 115 679 8 Mark Kobus 158 37 190 222 156 568 111 679 117 679 6 Dave Krueger 2 222 0 228 299 742 679 6 630 677 118 679 9 Jeff Yatsko 185 13 244 712 220 640 39 677 120 677 3 Mike Nielsen 194 5 215 144 248 677 677 7 Nincert Genna 184 14 197 158 621 54 675 675 7 Nincert Genna 184 141 197 158 481 674 67														683
115 679 8 Mark Kobus 158 37 190 222 156 668 111 679 9 Tim Isaacs 2 187 11 199 250 197 646 33 679 118 679 9 Jeff Yatsko 185 13 248 172 220 640 39 677 119 677 3 Mike Niesen 194 5 215 194 253 662 15 677 120 677 9 Eric Floyhar 2 230 0 185 248 673 10 671 671 671 Ryan Duncan 180 181 189 234 188 621 54 675 12 Michael Mulvhill 4 170 27 126 258 210 594 81 675 124 674 11 Mice Cannelly 204 0 137 192 166 485 189 674 0 674 125 674 11 Mice Cannelly 204 0 137 </td <td></td> <td>682</td>														682
116 679 9 Tim Isaacs 2 187 11 199 220 028 209 242 679 0 679 118 677 9 Jeff Ylatsko 185 13 248 172 220 640 39 679 119 677 3 Mike Nielsen 194 5 215 197 648 677 0 677 120 677 1 Ryan Duncan 180 18 189 244 248 677 633 427 675 633 427 633 427 633 427 633 427 674 674 674 674 674 674 674 674 674 674 674 674 674 674 674 674 677 67 677 67 677 67 677 67 677 67 677 677 6 677 677 6 677 6 677 6 677 7 677 6 677 7 677 6 677 </td <td></td> <td></td> <td></td> <td></td> <td>-</td> <td></td> <td>233</td> <td></td> <td></td> <td></td> <td></td> <td></td> <td>0</td> <td>680</td>					-		233						0	680
117 679 6 Dave Krueger 2 222 0 228 209 242 679 0 679 118 679 9 Jeff Yatsko 185 13 248 172 220 640 39 677 119 677 9 Eric Floyhar 2 230 0 185 244 248 677 0 677 120 677 7 Nicchel Mulvihill 4 170 271 128 228 210 594 813 42 675 123 675 7 Vincent Genna 184 141 197 158 278 633 42 675 124 674 11 Joe Connelly 204 0 197 290 187 674 0 674 125 674 11 Joe Connelly 204 0 197 290 187 674 0 674 126 673 10 Danny Revoir 163 33 234 188 152 574 99 673	115		679	8	Mark Kobus		158	37	190	222	156	568	111	679
118 679 9 Jeff Yatsko 185 13 248 172 220 640 39 677 119 677 3 Mike Nielsen 194 5 215 194 253 662 15 677 120 677 1 Ryan Duncan 180 18 189 244 248 677 0 677 121 675 1 Ryan Duncan 180 18 189 244 248 673 633 129 63 137 192 156 485 189 674 123 674 1 Joc Connelly 204 0 197 290 187 674 0 674 126 674 5 Jerry Brann 232 0 222 212 230 226 672 0 677 128 677 10 Helen Chapman 146 48 153 178 196 537 135 672 129 672 6 Enmit Hendricks 207 0	116			9				11					33	679
118 679 9 Jeff Yatsko 185 13 248 172 220 640 39 677 119 677 3 Mike Nielsen 194 5 215 194 253 662 15 677 120 677 1 Ryan Duncan 180 18 189 244 248 677 0 677 121 675 1 Ryan Duncan 180 18 189 244 248 673 633 129 63 137 192 156 485 189 674 123 674 1 Joc Connelly 204 0 197 290 187 674 0 674 126 674 5 Jerry Brann 232 0 222 212 230 226 672 0 677 128 677 10 Helen Chapman 146 48 153 178 196 537 135 672 129 672 6 Enmit Hendricks 207 0	117			6	Dave Krueger 2			_						679
120 677 9 Eric Floyhar 2 230 0 185 244 248 677 0 677 121 675 1 Ryan Duncan 180 18 189 234 198 621 54 675 123 675 12 Michael Mulvihil 4 170 27 126 288 210 594 81 675 124 674 11 Joce Connely 204 0 197 280 674 0 674 126 674 5 Jerry Brann 232 0 222 233 239 674 0 674 127 673 10 Helen Chapman 146 48 214 180 155 529 144 673 129 672 6 Emmit Hendricks 207 0 200 233 242 673 155 671 15 672 13 156 727 135 672 13 178 135 672 13 176 188 189	118		679	9	-		185	13	248	172	220	640	39	679
120 677 9 Eric Floyhar 2 230 0 185 244 248 677 0 677 121 675 1 Ryan Duncan 180 18 189 244 248 671 54 675 123 675 12 Michael Mulvihil 4 170 27 126 288 210 594 81 675 124 674 11 Joce Connely 204 0 197 290 187 674 0 674 126 674 5 Jerry Brann 232 0 222 233 239 674 0 674 127 673 10 Helen Chapman 146 48 214 160 155 529 144 673 129 672 6 Emmit Hendricks 207 0 200 233 242 673 15 672 130 671 10 Jonnathan Lubarski Y 200 0 243 197 18 191 11 15 674 </td <td>119</td> <td></td> <td>677</td> <td>3</td> <td>Mike Nielsen</td> <td></td> <td>194</td> <td>5</td> <td>215</td> <td>194</td> <td>253</td> <td>662</td> <td>15</td> <td>677</td>	119		677	3	Mike Nielsen		194	5	215	194	253	662	15	677
121 675 1 Ryan Duncan 180 18 189 224 198 621 54 675 122 675 12 Michael Mulvihil 170 27 128 278 633 42 675 124 674 11 Michael Mulvihil 170 27 128 280 183 674 0 674 125 674 11 Joe Connelly 204 0 197 190 156 485 189 674 126 673 10 Danny Revoir 163 33 234 188 155 574 99 673 128 673 10 Danny Revoir 163 33 234 188 155 574 99 673 129 672 6 Emmit Hendricks 207 0 200 202 230 242 672 0 672 131 671 10 John Melby 156 39 176 188 189 553 117 670 <t< td=""><td></td><td></td><td></td><td>9</td><td></td><td></td><td></td><td></td><td></td><td></td><td></td><td></td><td></td><td>677</td></t<>				9										677
122 675 7 Vincent Genna 184 14 197 158 278 633 42 675 123 675 12 Michael Mulvihill 4 170 27 126 528 210 594 81 674 125 674 11 Joe Connelly 204 0 197 290 187 674 0 674 126 674 5 Jerry Brann 232 0 222 213 239 674 0 674 128 673 10 Damy Revoir 163 33 234 188 152 577 444 673 129 672 6 Emmit Hendricks 207 0 200 230 242 674 0 674 130 672 8 Amy Wierzbicki 149 45 163 178 186 537 135 672 131 671 10 Carol Payne 153 42 188 531 117 670 132 671 <td></td> <td>675</td>														675
123 675 12 Michael Mulvihill 4 170 27 126 258 210 594 81 675 124 674 11 Joc connelly 204 0 197 290 187 674 0 674 126 674 5 Jerry Brann 232 0 222 213 239 674 0 674 126 673 10 Danny Revoir 163 33 234 188 152 574 99 673 128 673 10 Helen Chapman 146 48 214 160 155 529 144 673 129 672 6 Emmit Hendricks 207 0 200 202 242 672 0 672 131 671 10 John Melby 156 39 176 188 189 533 117 670 133 670 10 John Melby 156 39 176 188 189 514 1666 688 688					-									675
124 674 11 Michele Saksa 3 129 63 137 192 156 485 189 674 125 674 11 Joe Connelly 204 0 197 290 187 674 0 674 126 674 5 Jerry Brann 232 0 222 213 239 674 0 674 127 673 10 Danny Revoir 163 33 234 188 152 574 99 673 129 672 6 Emmit Hendricks 207 0 200 230 242 673 135 672 130 672 8 Amy Wierzbicki 149 45 163 178 196 537 135 672 131 671 10 Carol Payne 153 42 185 221 139 545 126 671 133 670 10 John Melby 156 39 176 188 189 53 117 670				-										675
125 674 11 Joe Connelly 204 0 197 290 187 674 0 674 126 674 5 Jerry Brann 232 0 222 213 239 674 0 674 128 673 10 Hanny Revoir 163 33 234 188 152 574 99 673 128 673 10 Helen Chapman 146 48 214 160 155 529 144 673 129 672 6 Emmit Hendricks 207 0 202 230 242 672 0 672 130 671 0 Carol Payne 153 42 185 221 139 545 126 671 133 671 10 John Melby 156 39 176 188 189 553 117 670 134 669 12 Jason Mulvihill 5 175 22 186 219 231 668 668 6668 668														674
126 674 5 Jerry Brann 232 0 222 213 239 674 0 674 127 673 10 Danny Revoir 163 33 234 188 152 574 99 673 128 673 10 Helen Chapman 146 48 214 160 155 529 144 673 129 672 6 Emmit Hendricks 207 0 200 230 242 672 0 672 130 671 10 Carol Payne 153 42 185 521 139 545 126 671 132 671 10 John Melby 156 39 176 188 189 553 117 670 134 669 12 Jason Mulvinil 175 22 186 219 198 603 66 668 135 668 5 Curt Jensen 2 237 0 208 229 231 668 0 668 668														674
127 673 10 Danny Revoir 163 33 234 188 152 574 99 673 128 673 10 Helen Chapman 146 448 214 160 155 529 144 673 129 672 6 Emmit Hendricks 207 0 200 230 242 672 0 672 130 671 10 Carol Payne 153 42 185 221 139 545 126 671 132 671 9 Johnathan Lubarski Y 200 0 243 197 231 671 0 674 133 670 10 John Melby 156 39 176 188 189 553 117 670 133 668 5 Curt Jensen 2 237 0 212 256 200 668 668 668 668 668 668 668 668 668 668 668 668 668 668 6666 668 668					-			_						674
128 673 10 Helen Chapman 146 48 214 160 155 529 144 673 129 672 6 Emmit Hendricks 207 0 200 230 242 672 0 672 130 672 8 Amy Wierzbicki 149 45 163 178 196 537 135 672 131 671 10 Carol Payne 153 42 185 221 139 545 126 671 132 671 10 Johnathan Lubarski Y 200 0 243 197 231 671 0 677 133 670 10 Johnathan Lubarski Y 200 0 243 197 231 671 0 676 134 669 12 Jason Mulvihill 5 175 22 186 219 198 603 666 668 668 668 668 668 668 668 668 668 668 668 667 1 Justin Hauser </td <td></td> <td></td> <td></td> <td></td> <td>-</td> <td></td> <td></td> <td></td> <td></td> <td></td> <td></td> <td></td> <td></td> <td></td>					-									
129 672 6 Emmit Hendricks 207 0 200 230 242 672 0 672 130 672 8 Amy Wierzbicki 149 445 163 178 196 537 135 672 131 671 10 Carol Payne 153 42 185 221 139 545 126 671 132 671 9 Johnathan Lubarski Y 200 0 243 197 231 671 0 674 133 670 10 John Melby 156 39 176 188 189 553 117 670 134 669 12 Jason Mulvihill 5 175 22 186 219 198 603 66 668 136 668 4 Kevin Gorman 212 0 212 256 200 668 0 668 138 667 1 Ausin Hauser 222 0 185 242 406 67 0 667					•									
130 672 8 Amy Wierzbicki 149 45 163 178 196 537 135 672 131 671 10 Carol Payne 153 42 185 221 139 545 126 671 132 671 9 Johnathan Lubarski Y 200 0 243 197 231 671 0 674 133 670 10 John Melby 156 39 176 188 553 117 670 134 669 12 Jason Mulvihill 5 175 22 186 219 198 603 66 668 136 668 4 Kevin Gorman 212 0 212 256 200 668 0 668 137 666 1 Ashey Bollenbacher 178 19 191 167 253 611 57 666 138 667 1 Justin Hauser 222 0 185 242 240 667 0 667 <td< td=""><td></td><td></td><td></td><td></td><td></td><td></td><td></td><td></td><td></td><td></td><td></td><td></td><td></td><td></td></td<>														
131 671 10 Carol Payne 153 42 185 221 139 545 126 671 132 671 9 Johnstan Lubarski Y 200 0 243 197 231 671 0 671 133 670 10 John Melby 156 39 176 188 189 553 117 670 134 669 12 Jason Mulvihill 5 175 22 186 219 186 608 667 667 667 <td></td> <td></td> <td></td> <td></td> <td></td> <td></td> <td></td> <td>-</td> <td></td> <td></td> <td></td> <td></td> <td></td> <td></td>								-						
132 671 9 Johnatha Lubarski Y 200 0 243 197 231 671 0 674 133 670 10 John Meby 156 39 176 188 189 553 117 670 134 669 12 Jason Mulvihill 5 175 22 186 219 198 603 66 668 135 668 5 Curt Jensen 2 237 0 208 229 231 668 0 668 136 668 4 Kevin Gorman 212 0 212 256 200 668 0 668 137 668 1 Ashley Bollenbacher 178 19 191 167 253 611 57 668 138 667 1 Justin Hauser 222 0 185 242 240 667 0 667 140 6667 3 Michael Saksa 2 212 0 241 215 211 660 666 664 6					-									
133 670 10 John Melby 156 39 176 188 189 553 117 670 134 669 12 Jason Mulvhill 5 175 22 186 219 198 603 66 669 135 668 5 Curt Jensen 2 237 0 208 229 231 668 0 668 136 668 4 Kevin Gorman 212 0 212 256 200 668 0 668 137 668 1 Ashley Bollenbacher 173 19 191 167 253 611 57 668 138 667 1 Justin Hauser 222 0 185 242 240 667 0 667 140 666 667 3 Michael Saksa 2 212 0 241 150 117 450 216 666 142 665 2 Susan Schlink 177 20 204 211 190 211 601 664 </td <td></td> <td></td> <td></td> <td></td> <td>-</td> <td></td> <td></td> <td></td> <td></td> <td></td> <td></td> <td></td> <td></td> <td></td>					-									
134 669 12 Jason Mulvihill 5 175 22 186 219 198 603 66 669 135 668 5 Curt Jensen 2 237 0 208 229 231 668 0 668 136 668 4 Kevin Gorman 212 0 212 256 200 668 0 668 137 668 1 Ashley Bollenbacher 178 19 191 167 253 611 57 668 138 667 4 Amanda Feledy 2 128 64 178 160 137 475 192 667 140 6667 4 Amanda Feledy 2 128 64 178 160 137 475 192 667 141 666 10 Jason Rataczak 120 72 138 195 117 450 216 666 142 665 2 Susan Schlink 177 20 204 211 190 605 660 666				_										
135 668 5 Curt Jensen 2 237 0 208 229 231 668 0 668 136 668 4 Kevin Gorman 212 0 212 256 200 668 0 668 137 668 1 Ashley Bollenbacher 178 19 191 167 253 611 57 668 138 667 1 Justin Hauser 222 0 185 242 240 667 0 667 140 667 3 Michael Saksa 2 212 0 241 215 211 667 0 667 140 666 10 Jason Rataczak 120 72 138 195 117 450 216 666 142 665 2 Susan Schlink 177 20 204 211 190 667 664 666 666 144 664 663 5 Eliot Smith 215 0 195 235 233 663 0					•									
136 668 4 Kevin Gorman 212 0 212 256 200 668 0 668 137 668 1 Ashley Bollenbacher 178 19 191 167 253 611 57 668 138 667 1 Justin Hauser 222 0 185 242 240 667 0 667 139 667 4 Amanda Feledy 2 128 64 178 160 137 475 192 667 140 666 10 Jason Rataczak 120 72 138 195 117 450 216 666 142 665 2 Susan Schlink 177 20 204 211 190 605 60 665 143 664 6 Timm Sieber 226 0 218 201 243 664 0 664 144 664 1 Darrell Richmond 219 02 22 233 663 0 663 666 662 <td></td>														
137 668 1 Ashley Bollenbacher 178 19 191 167 253 611 57 668 138 667 1 Justin Hauser 222 0 185 242 240 667 0 667 139 667 4 Amanda Feledy 2 128 64 178 160 137 475 192 667 140 667 3 Michael Saksa 2 212 0 241 215 211 667 0 667 141 666 10 Jason Rataczak 120 72 138 195 117 450 216 666 142 665 2 Susan Schlink 177 20 204 211 190 664 0 664 144 664 1 Darrell Richmond 219 0 219 202 243 664 0 664 144 664 1 Darrell Richmond 215 0 195 235 233 663 0 663														
138 667 1 Justin Hauser 222 0 185 242 240 667 0 667 139 667 4 Amanda Feledy 2 128 64 178 160 137 475 192 667 140 667 3 Michael Saksa 2 212 0 241 215 211 667 0 667 141 666 10 Jason Rataczak 120 72 138 195 117 450 216 6666 142 665 2 Susan Schlink 177 20 204 211 190 605 60 665 143 664 6 Timm Sieber 226 0 218 201 245 664 0 664 144 664 1 Darrel Richmond 219 0 219 202 243 663 0 664 145 663 5 Tim Issacs 187 11 188 208 234 630 33 663 146				4									-	
139 667 4 Amanda Feledy 2 128 64 178 160 137 475 192 667 140 667 3 Michael Saksa 2 212 0 241 215 211 667 0 667 141 666 10 Jason Rataczak 120 72 138 195 117 450 216 666 142 665 2 Susan Schlink 177 20 204 211 190 605 60 665 143 664 6 Timm Sieber 226 0 218 201 245 664 0 664 144 663 5 Elliot Smith 215 0 195 235 233 663 0 663 146 663 5 Tim Issacs 187 11 188 208 234 630 33 663 147 662 4 Jason Mulvihill 3 175 22 195 215 186 596 66 662				1	-									
140 667 3 Michael Saksa 2 212 0 241 215 211 667 0 667 141 666 10 Jason Rataczak 120 72 138 195 117 450 216 666 142 665 2 Susan Schlink 177 20 204 211 190 605 60 665 143 664 6 Timm Sieber 226 0 218 201 245 664 0 664 144 664 1 Darrell Richmond 219 0 219 202 243 664 0 664 144 663 5 Tim Issacs 187 11 188 208 234 630 33 663 146 663 5 Tim Issacs 187 11 188 208 234 630 33 663 148 662 12 Denise Richards 160 36 135 206 135 54 108 662				-										667
141 666 10 Jason Rataczak 120 72 138 195 117 450 216 666 142 665 2 Susan Schlink 177 20 204 211 190 605 60 665 143 664 6 Timm Sieber 226 0 218 201 245 664 0 664 144 664 1 Darrell Richmond 219 0 219 202 243 664 0 664 145 663 5 Elliot Smith 215 0 195 235 233 663 0 663 146 663 5 Tim Issacs 187 11 188 208 234 630 33 663 148 662 12 Denise Richards 160 36 135 206 213 554 108 662 149 661 9 Amy Wierzbicki 3 149 45 157 209 160 526 135 661					-									667
142 665 2 Susan Schlink 177 20 204 211 190 605 60 665 143 664 6 Timm Sieber 226 0 218 201 245 664 0 664 144 664 1 Darrell Richmond 219 0 219 202 243 664 0 664 145 663 5 Elliot Smith 215 0 195 235 233 663 0 663 146 663 5 Tim Issacs 187 11 188 208 234 630 33 663 147 662 4 Jason Mulvihill 3 175 22 195 215 186 596 66 662 148 662 12 Denise Richards 160 36 135 206 213 554 108 662 149 661 9 Amy Wierzbicki 3 149 45 157 198 604 57 661 150														667
143 664 6 Timm Sieber 226 0 218 201 245 664 0 664 144 664 1 Darrell Richmond 219 0 219 202 243 664 0 664 145 663 5 Elliot Smith 215 0 195 235 233 663 0 663 146 663 5 Tim Issacs 187 11 188 208 234 630 33 663 147 662 4 Jason Mulvihill 3 175 22 195 215 186 596 66 662 148 662 12 Denise Richards 160 36 135 206 213 554 108 662 149 661 9 Amy Wierzbicki 3 149 45 157 209 160 526 135 661 150 661 7 Dennis Rohe 178 19 249 157 198 661 0 661														666
144 664 1 Darrell Richmond 219 0 219 202 243 664 0 664 145 663 5 Elliot Smith 215 0 195 235 233 663 0 663 146 663 5 Tim Issacs 187 11 188 208 234 630 33 663 147 662 4 Jason Mulvinill 3 175 22 195 215 186 596 66 662 148 662 12 Denise Richards 160 36 135 206 213 554 108 662 149 661 9 Amy Wierzbicki 3 149 45 157 209 160 526 135 661 150 661 7 Dennis Rohe 178 19 249 157 198 604 57 661 151 661 11 Chris Cole 224 0 250 213 198 661 0 661 1														665
145 663 5 Elliot Smith 215 0 195 235 233 663 0 663 146 663 5 Tim Issacs 187 11 188 208 234 630 33 663 147 662 4 Jason Mulvihill 3 175 22 195 215 186 596 66 662 148 662 12 Denise Richards 160 36 135 206 213 554 108 662 149 661 9 Amy Wierzbicki 3 149 45 157 209 160 526 135 661 150 661 7 Dennis Rohe 178 19 249 157 198 604 57 661 151 661 11 Chris Cole 224 0 250 213 198 661 0 661 661 661 661 661 661 661 661 661 661 661 661 661 661 661 <				6				0					0	664
146 663 5 Tim Issacs 187 11 188 208 234 630 33 663 147 662 4 Jason Mulvihill 3 175 22 195 215 186 596 66 662 148 662 12 Denise Richards 160 36 135 206 213 554 108 662 149 661 9 Amy Wierzbicki 3 149 45 157 209 160 526 135 661 150 661 7 Dennis Rohe 178 19 249 157 198 604 57 661 151 661 11 Chris Cole 224 0 250 213 198 661 0 661 152 661 4 Tiffany White 159 36 232 165 156 553 108 661 153 661 6 Gregg Schmied 233 0 211 184 266 661 0 661								0						664
147 662 4 Jason Mulvihill 3 175 22 195 215 186 596 66 662 148 662 12 Denise Richards 160 36 135 206 213 554 108 662 149 661 9 Amy Wierzbicki 3 149 45 157 209 160 526 135 661 150 661 7 Dennis Rohe 178 19 249 157 198 604 57 661 151 661 11 Chris Cole 224 0 250 213 198 661 0 661 152 661 4 Tiffany White 159 36 232 165 156 553 108 661 153 661 6 Gregg Schmied 233 0 211 184 266 661 0 661 154 661 12 Michelle Scheuer 156 39 209 160 175 544 117 661	145		663	5	Elliot Smith		215	0	195	235	233	663	0	663
147 662 4 Jason Mulvihill 3 175 22 195 215 186 596 66 662 148 662 12 Denise Richards 160 36 135 206 213 554 108 662 149 661 9 Amy Wierzbicki 3 149 45 157 209 160 526 135 661 150 661 7 Dennis Rohe 178 19 249 157 198 604 57 661 151 661 11 Chris Cole 224 0 250 213 198 661 0 661 152 661 4 Tiffany White 159 36 232 165 156 553 108 661 153 661 6 Gregg Schmied 233 0 211 184 266 661 0 661 154 661 12 Michelle Scheuer 156 39 209 160 175 544 117 661	146		663	5	Tim Issacs		187	11	188	208	234	630	33	663
148 662 12 Denise Richards 160 36 135 206 213 554 108 662 149 661 9 Amy Wierzbicki 3 149 45 157 209 160 526 135 661 150 661 7 Dennis Rohe 178 19 249 157 198 604 57 661 151 661 11 Chris Cole 224 0 250 213 198 661 0 661 152 661 4 Tiffany White 159 36 232 165 156 553 108 661 153 661 6 Gregg Schmied 233 0 211 184 266 661 0 661 154 661 12 Michelle Scheuer 156 39 209 160 175 544 117 661 155 661 5 Steve Lukasik 149 45 205 158 163 526 135 661				4										662
1496619Amy Wierzbicki 3149451572091605261356611506617Dennis Rohe178192491571986045766115166111Chris Cole224025021319866106611526614Tiffany White159362321651565531086611536616Gregg Schmied2330211184266661066115466112Michelle Scheuer156392091601755441176611556615Steve Lukasik149452051581635261356611566609Leroy Johnson2180229169262660066015766011Tiger Tony Tanet 61918213242181636246601586592Alex Wojciechowski1945181232231644156591596597John Pitner20902032022546590659														662
150 661 7 Dennis Rohe 178 19 249 157 198 604 57 661 151 661 11 Chris Cole 224 0 250 213 198 661 0 661 152 661 4 Tiffany White 159 36 232 165 156 553 108 661 153 661 6 Gregg Schmied 233 0 211 184 266 661 0 661 154 661 12 Michelle Scheuer 156 39 209 160 175 544 117 661 155 661 5 Steve Lukasik 149 45 205 158 163 526 135 661 156 660 9 Leroy Johnson 218 0 229 169 262 660 0 660 157 660 11 Tiger Tony Tanet 6 191 8 213 242 181 636 24 660														661
151 661 11 Chris Cole 224 0 250 213 198 661 0 661 152 661 4 Tiffany White 159 36 232 165 156 553 108 661 153 661 6 Gregg Schmied 233 0 211 184 266 661 0 661 154 661 12 Michelle Scheuer 156 39 209 160 175 544 117 661 155 661 5 Steve Lukasik 149 45 205 158 163 526 135 661 156 660 9 Leroy Johnson 218 0 229 169 262 660 0 660 157 660 11 Tiger Tony Tanet 6 191 8 213 242 181 636 24 660 158 659 2 Alex Wojciechowski 194 5 181 232 231 644 15 659					-									661
152 661 4 Tiffany White 159 36 232 165 156 553 108 661 153 661 6 Gregg Schmied 233 0 211 184 266 661 0 661 154 661 12 Michelle Scheuer 156 39 209 160 175 544 117 661 155 661 5 Steve Lukasik 149 45 205 158 163 526 135 661 156 660 9 Leroy Johnson 218 0 229 169 262 660 0 660 157 660 11 Tiger Tony Tanet 6 191 8 213 242 181 636 24 660 158 659 2 Alex Wojciechowski 194 5 181 232 231 644 15 659 159 659 7 John Pitner 209 0 203 202 254 659 0 659														661
153 661 6 Gregg Schmied 233 0 211 184 266 661 0 661 154 661 12 Michelle Scheuer 156 39 209 160 175 544 117 661 155 661 5 Steve Lukasik 149 45 205 158 163 526 135 661 156 660 9 Leroy Johnson 218 0 229 169 262 660 0 660 157 660 11 Tiger Tony Tanet 6 191 8 213 242 181 636 24 660 158 659 2 Alex Wojciechowski 194 5 181 232 231 644 15 659 159 659 7 John Pitner 209 0 203 202 254 659 0 659														661
154 661 12 Michelle Scheuer 156 39 209 160 175 544 117 661 155 661 5 Steve Lukasik 149 45 205 158 163 526 135 661 156 660 9 Leroy Johnson 218 0 229 169 262 660 0 660 157 660 11 Tiger Tony Tanet 6 191 8 213 242 181 636 24 660 158 659 2 Alex Wojciechowski 194 5 181 232 231 644 15 659 159 659 7 John Pitner 209 0 203 202 254 659 0 659					-									
155 661 5 Steve Lukasik 149 45 205 158 163 526 135 661 156 660 9 Leroy Johnson 218 0 229 169 262 660 0 660 157 660 11 Tiger Tony Tanet 6 191 8 213 242 181 636 24 660 158 659 2 Alex Wojciechowski 194 5 181 232 231 644 15 659 159 659 7 John Pitner 209 0 203 202 254 659 0 659														
156 660 9 Leroy Johnson 218 0 229 169 262 660 0 660 157 660 11 Tiger Tony Tanet 6 191 8 213 242 181 636 24 660 158 659 2 Alex Wojciechowski 194 5 181 232 231 644 15 659 159 659 7 John Pitner 209 0 203 202 254 659 0 659														
157 660 11 Tiger Tony Tanet 6 191 8 213 242 181 636 24 660 158 659 2 Alex Wojciechowski 194 5 181 232 231 644 15 659 159 659 7 John Pitner 209 0 203 202 254 659 0 659														
158 659 2 Alex Wojciechowski 194 5 181 232 231 644 15 659 159 659 7 John Pitner 209 0 203 202 254 659 0 659					-									
159 659 7 John Pitner 209 0 203 202 254 659 0 659														
159 659 / John Pitner 209 0 203 202 254 659 0 659					-									
03/24/2010 6:39 pm Page 3 of 6 Tbrac-2006 by CDE Software licensed to Shaun Clesiels		:39 pm Page 3	of 659	7	John Pither		209	0	203 Terr	202 c-2006 by	254 CDE Solt	659 vare licens	0 ed to Shaw	659 In Clesielski

2010 St. Patty's 9 Pin No Tap

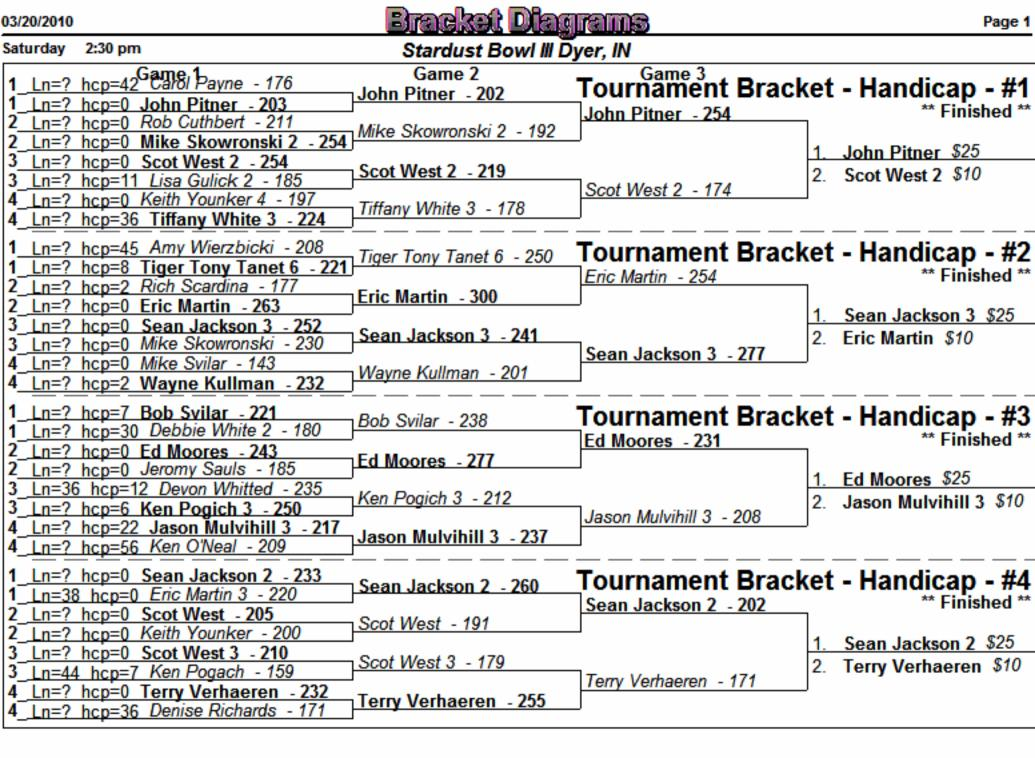
Page 4

2010 St. Patty's 9 Pin No Tap

v	010			2010 St. Pally S		ap						Page 5
1	Tourn H					IDCC		-		Teta		HDCP
244	Pay Out		<u>No.</u> 7	John Williams 2		HDCP 13	-1-	<u>-2</u> - 171	<u>-3-</u> 210	Total 589	HDCP	Total 628
214		628	-		185		208				39	
215 216		626 626	13 3	Rob Cuthbert Curt Jensen	227 237	0	211 174	223 196	192 256	626 626	0	626 626
						-						
217 218		626 626	6 5	Tiger Tony Tanet 3 Tiffany White 2	191	8 36	169 182	178 160	255 176	602 518	24 108	626 626
				Tiffany White 2 Denise Heflin 2	159				1/6			
219 220		625 625	10 11	Patrick Rogers	195 194	4 5	192 221	278 200	143 189	613 610	12 15	625 625
220		625 624	5	Carol Payne	194	42	134	200	189	498	126	625 624
221		624 623	5	Kimberly Kats	153	42 79	134	167	197	498 386	126 237	624 623
222		623	э 4	Joey Miller	223	/9 0	103	222	265	500 622	237	623
223		622	4 8	Ron Brann	223	ő	135	253	265	622	0	622
224		615	5	Debbie White 2	166	30	150	255 164	211	525	90	615
225		615	5	Gerald Lowery	182	16	175	192	200	567	90 48	615
220		615	11	Derek Skievaski 3	214	0	177	188	250	615		615
228		614	1	Shawn Leavy	199	ŏ	218	220	176	614	ő	614
229		614	8	James Andrade 3	168	28	166	142	222	530	84	614
229		613	13	Ken Pogich 3	193	20	244	206	145	595	18	613
230		613	9	Gene Rodriguez	200	0	223	181	209	613	0	613
232		613	13	Jason Wilson	200	0	225	188	209	613	ő	613
232		613	12	Tiger Tony Tanet 7	191	8	201	228	160	589	24	613
234		613	5	Alex DaCorte	211	ő	208	212	193	613	0	613
235		612	13	Debbie White 4	166	30	200	145	136	522	90	612
236		612	5	Tiger Tony Tanet 2	191	8	176	234	178	588	24	612
237		611	6	Jim Butkiewicz	208	ő	265	164	182	611	24	611
238		611	2	Tiger Tony Tanet	191	8	254	195	138	587	24	611
239		610	4	Jennifer Wachowski	143	51	129	123	205	457	153	610
240		609	6	Alex Wojciechowski 2	194	5	130	244	220	594	15	609
241		608	10	Robert Metcalfe 2	168	28	204	139	181	524	84	608
242		607	7	Ralph Boyer	217	0	222	220	165	607	0	607
243		606	7	Matt Murray	166	30	188	206	122	516	90	606
244		606	2	Kaity Galka Y	223	0	159	219	228	606	0	606
245		603	13	Lisa Muiser	142	52	126	136	185	447	156	603
246		603	3	Nikki Mattusik	193	6	198	198	189	585	18	603
247		601	4	Mike Musgrove 2	208	0	206	229	166	601	0	601
248		601	13	Alan Geller	219	0	204	165	232	601	0	601
249		601	9	Wayne Kuliman 2	197	2	132	210	253	595	6	601
250		601	13	Cody West 2	162	34	142	211	146	499	102	601
251		600	10	Charles Hulett	141	53	157	143	141	441	159	600
252		600	8	Allison Sellers Y	185	13	151	205	205	561	39	600
253		599	9	Tiffany White 3	159	36	188	142	161	491	108	599
254		599	5	Kevin Kullman	229	0	222	186	191	599	0	599
255		595	8	Ryan Duncan 2	180	18	189	159	193	541	54	595
256		594	1	Tyler Loftis	163	33	172	174	149	495	99	594
257		594	2	Jason Mulvihill	175	22	227	127	174	528	66	594
258		593	9	Aaron Gawrys 2	222	0	232	148	213	593	0	593
259		593	10	Tyler Loftis 2	163	33	163	180	151	494	99	593
260		592	10	Jeff Payne	176	21	168	189	172	529	63	592
261		592	5	James Andrade 2	168	28	169	206	133	508	84	592
262		591	6	Bob Snow 2	211	0	219	178	194	591	0	591
263		591	11	David Layman	211	0	217	201	173	591	0	591
264		591	5	Mike Musgrove 3	208	0	195	209	187	591	0	591
265		590	10	Veronica Jackson	114	77	130	126	103	359	231	590
266		589	4	Nathan Maciejewski Y	205	0	169	167	253	589	0	589
267	5-20 am 0	584	8	Scot West	206	0	205	191	188	584	0	584
3/24/2010	6:39 pm Page 5 o	ur 6					Tora	~2006 by	CUE Soft	ware licens.	veg to Shau	un Clesielski

2010 St. Patty's 9 Pin No Tap


	Tourn HDCP Pay Out Total		d Name	Ave H	IDCP	-1-	-2-	-3-	Total	Total HDCP	HDCP Total
268	583	5	Brent Spoolstra	196	3	203	184	187	574	9	583
269	583	5	Nathan Maciejewski 2	209	ŏ	171	260	152	583	ŏ	583
270	583	6	Robert Metcalfe	168	28	200	138	161	499	84	583
271	582	5	George Goodmun	211	0	241	147	194	582	0	582
272	580	10	Ben Bennett	189	9	179	214	160	553	27	580
273	578	11	Justin Klyczek	199	0	183	216	179	578	0	578
274	578	11	Linda Burch	185	13	186	159	194	539	39	578
275	577	3	Mike Musgrove	208	0	241	167	169	577	0	577
276	575	10	Ken Pogach	192	7	152	190	212	554	21	575
277	574	9	Debbie White 3	166	30	149	176	159	484	90	574
278	574	7	Derek Skievaski	214	0	199	186	189	574	0	574
279	574	8	Mike Svilar	219	0	143	225	206	574	0	574
280	572	8	Ken Bosley	213	0	188	195	189	572	0	572
281	571	2	Dan Witulski	203	0	164	198	209	571	0	571
282	570	7	Melissa Mollett	200	0	184	208	178	570	0	570
283	569	11	Jethroe Smith	0	0	174	185	210	569	0	569
284	569	8	Bill Bridgeman	196	3	173	202	185	560	9	569
285	569	6	Andy Schmied	192	7	152	186	210	548	21	569
286	568	2	Leanne Witulski	187	11	172	178	185	535	33	568
287	568	3	Brian Rosenski	161	35	133	173	157	463	105	568
288	568	12	Eric Martin 5	230	0	244	225	99	568	0	568
289	568	6	Maurice Bell	200	0	237	219	112	568	0	568
290	565	13	Nick Parojcic	199	0	205	180	180	565	0	565
291	565	12	Nikki Matusik 2	193	6	162	189	196	547	18	565
292	565	13	Scot West 3	206	0	210	179	176	565	0	565
293	564	10	Karl Tomky	209	0	160	200	204	564	0	564
294	564	9	Kelly Krueger	189	9	165	194	178	537	27	564
295	563	7	Bobby Schmidt	207	0	182	191	190	563	0	563
296	562	2	Bob Snow	211	0	159	214	189	562	0	562
297	556	7	Greg Mollett	209	0	182	191	183	556	0	556
298	555	2	Stephanie Cooley	212	0	179	198	178	555	0	555
299	554	9	John Williams 2	185	13	146	160	209	515	39	554
300	554	13	Brandon White	155	40	118	175	141	434	120	554
301	552	10	Paul Metcalfe	0	0	227	185	140	552	0	552
302	552	13	Ryan Delby 2	196	3	191	157	195	543	9	552
303	551	12	Linda Scherer 2	186	12	179	174	162	515	36	551
304	550	13	Tiffany White 4	159	36	110	169	163	442	108	550
305 306	549 547	8 3	Mike Wachowski 2 Phil Cher	185 198	13 1	210 254	136 153	164 137	510 544	39 3	549 547
306	547	3 9	Robert Woolbright	218	0	254 192	153	137	544	0	547 546
308	545	9	Paul Ridenour	202	ő	179	199	175	545	ŏ	545
309	545	9 4	Cheryl Brandmueller	166	30	167	134	1/5	545 455	90	545
310	545	7	Matt Margulin	207	0	172	243	129	544	0	544
311	539	13	Chris Odom	198	1	198	1243	214	536	3	539
312	539	9	John Tucker	129	63	100	129	121	350	189	539
313	534	9	Bill Tuttle 2	182	16	190	169	127	486	48	534
314	532	_	Robert Damnon Jr	197	2	168	174	184	526	6	532
315	532	7	Tim Kelly	231	ō	174	176	182	532	ŏ	532
316	531	6	Denise Sieber	165	31	142	159	137	438	93	531
317	525	7	Jeromy Sauls	200	0	185	166	174	525	Ő	525
318	520	5	Denise Heflin	195	4	147	187	174	508	12	520
319	501	13	Eric Sims	200	0	166	146	189	501	0	501
320	490	4	Ryan Gorman Y	189	, Š	132	169	162	463	27	490
321	458		Brad Biegel	0	ŏ						458 n Clesielski
03/24/2010	6:39 pm Page 6 of 6	-		-	-	Tbra	c-2006 by	CDE Soft	ware licens	ed to Shau	n Clesielski



raycz

<u> </u>			
1_Ln=44 hcp=5 Jerry Cotton - 192	Game 2	Tourname ³ nt Brack	et - Handicap - #5
1_Ln=39 hcp=8 Tiger Tony Tanet 5 - 183		Jerry Cotton - 196	** Finished **
2 Ln=? hcp=0 Tim Chambers 2 - 239	Tim Chambers 2 - 233		
2_Ln=? hcp=0 Mike Ferro - 208	J		1. Eric Martin 2 \$25
3_ <u>Ln=? hcp=20_Susan Schlink - 224</u>	ך Susan Schlink - 231		2. Jerry Cotton \$10
3_ <u>Ln=? hcp=16 Bill Tuttle 2 - 206</u>		Eric Martin 2 - 277	2. Jerry Couoli vio
4_Ln=? hcp=0 Eric Martin 2 - 231	Eric Martin 2 - 278		4
4 Ln=? hcp=8 Tiger Tony Tanet 2 - 184	J <u></u>		
1 _Ln=? hcp=34 Cody West Y - 272	Cody Mont V 202	Tournament Brack	et - Handican - #6
1 Ln=? hcp=0 Jim Bednarczyk - 255	Cody West Y - 223		** Finished **
2 Ln=? hcp=0 Brian Valenta 2 - 264	- Deien Velente 2 224	Brian Valenta 2 - 274	Finished
2 Ln=? hcp=0 Mike Ferro - 208	Brian Valenta 2 - 231		1 Price Valente 2 605
3_Ln=? hcp=8 Tiger Tony Tanet 8 - 237	- Will Dubarasuk 204		1. Brian Valenta 2 \$25
3 Ln=? hcp=8 Will Rybarczyk - 242	Will Rybarczyk - 264	Will Rybarczyk - 231	2. Will Rybarczyk \$10
4 _Ln=? hcp=0 Tim Bane - 212	- Scott Kaszubski 202		I
4_Ln=? hcp=6 Scott Kaszubski - 306	<u>Scott Kaszubski</u> - 223		
1 I n=? hcp=0 Aaron Gawrys - 252		Tournament Breek	ot Handison 47
1_ <u>Ln=? hcp=0 Aaron Gawrys - 252</u> 1_Ln=? hcp=19 Ashley Bollenbacher - 21	Aaron Gawrys - 178	Tournament Brack	et - Handicap - #7
1_Ln=? hcp=19 Ashley Bollenbacher - 21		Tournament Brack	xet - Handicap - #7 ** Finished **
1 Ln=? hcp=19 Ashley Bollenbacher - 21 2 Ln=? hcp=45 Amy Wierzbicki 2 - 194	Aaron Gawrys - 178 Darrell Richmond - 202		** Finished **
1 Ln=? hcp=19 Ashley Bollenbacher - 21 2 Ln=? hcp=45 Amy Wierzbicki 2 - 194 2 Ln=? hcp=0 Darrell Richmond - 219	Darrell Richmond - 202		** Finished ** 1. Darrell Richmon \$25
1 Ln=? hcp=19 Ashley Bollenbacher - 21 2 Ln=? hcp=45 Amy Wierzbicki 2 - 194 2 Ln=? hcp=0 Darrell Richmond - 219 3 Ln=? hcp=0 Kevin Kullman - 222		Darrell Richmond - 243	** Finished **
1 Ln=? hcp=19 Ashley Bollenbacher - 21 2 Ln=? hcp=45 Amy Wierzbicki 2 - 194 2 Ln=? hcp=0 Darrell Richmond - 219 3 Ln=? hcp=0 Kevin Kullman - 222 3 Ln=? hcp=58 Gayle Pischner - 219	Darrell Richmond - 202		** Finished ** 1. Darrell Richmon \$25
1 Ln=? hcp=19 Ashley Bollenbacher - 21 2 Ln=? hcp=45 Amy Wierzbicki 2 - 194 2 Ln=? hcp=0 Darrell Richmond - 219 3 Ln=? hcp=0 Kevin Kullman - 222 3 Ln=? hcp=58 Gayle Pischner - 219	Darrell Richmond - 202	Darrell Richmond - 243	** Finished ** 1. Darrell Richmon \$25
1 Ln=? hcp=19 Ashley Bollenbacher - 21 2 Ln=? hcp=45 Amy Wierzbicki 2 - 194 2 Ln=? hcp=0 Darrell Richmond - 219 3 Ln=? hcp=0 Kevin Kullman - 222 3 Ln=? hcp=58 Gayle Pischner - 219 4 Ln=37 hcp=9 Ben Bennett - 188 4 Ln=39 hcp=20 Susan Schlink 2 - 263	Darrell Richmond - 202	Darrell Richmond - 243 Susan Schlink 2 - 229	** Finished ** <u> 1. Darrell Richmon \$25</u> 2. Susan Schlink 2 \$10
1 Ln=? hcp=19 Ashley Bollenbacher - 21 2 Ln=? hcp=45 Amy Wierzbicki 2 - 194 2 Ln=? hcp=0 Darrell Richmond - 219 3 Ln=? hcp=0 Kevin Kullman - 222 3 Ln=? hcp=58 Gayle Pischner - 219 4 Ln=37 hcp=9 Ben Bennett - 188 4 Ln=39 hcp=20 Susan Schlink 2 - 263 1 Ln=? hcp=0 Paul Ridenour - 179	Darrell Richmond - 202 Kevin Kullman - 186 Susan Schlink 2 - 264	Darrell Richmond - 243 Susan Schlink 2 - 229	** Finished ** <u>1. Darrell Richmon \$25</u> 2. Susan Schlink 2 \$10 et - Handicap - #8
1 Ln=? hcp=19 Ashley Bollenbacher - 21 2 Ln=? hcp=45 Amy Wierzbicki 2 - 194 2 Ln=? hcp=0 Darrell Richmond - 219 3 Ln=? hcp=0 Kevin Kullman - 222 3 Ln=? hcp=58 Gayle Pischner - 219 4 Ln=37 hcp=9 Ben Bennett - 188 4 Ln=39 hcp=20 Susan Schlink 2 - 263 1 Ln=? hcp=0 Paul Ridenour - 179 1 Ln=? hcp=8 Tiger Tony Tanet 4 - 221	Darrell Richmond - 202 Kevin Kullman - 186 Susan Schlink 2 - 264	Darrell Richmond - 243	** Finished ** <u> 1. Darrell Richmon \$25</u> 2. Susan Schlink 2 \$10
1 Ln=? hcp=19 Ashley Bollenbacher - 21 2 Ln=? hcp=45 Amy Wierzbicki 2 - 194 2 Ln=? hcp=0 Darrell Richmond - 219 3 Ln=? hcp=0 Kevin Kullman - 222 3 Ln=? hcp=58 Gayle Pischner - 219 4 Ln=37 hcp=9 Ben Bennett - 188 4 Ln=39 hcp=20 Susan Schlink 2 - 263 1 Ln=? hcp=0 Paul Ridenour - 179 1 Ln=? hcp=8 Tiger Tony Tanet 4 - 221 2 Ln=? hcp=0 Ed Moores - 241	Darrell Richmond - 202 Kevin Kullman - 186 Susan Schlink 2 - 264	Darrell Richmond - 243 Susan Schlink 2 - 229 Tournament Brack	** Finished ** <u>1. Darrell Richmon \$25</u> 2. Susan Schlink 2 \$10 et - Handicap - #8
1 Ln=? hcp=19 Ashley Bollenbacher - 21 2 Ln=? hcp=45 Amy Wierzbicki 2 - 194 2 Ln=? hcp=0 Darrell Richmond - 219 3 Ln=? hcp=0 Kevin Kullman - 222 3 Ln=? hcp=58 Gayle Pischner - 219 4 Ln=37 hcp=9 Ben Bennett - 188 4 Ln=39 hcp=20 Susan Schlink 2 - 263 1 Ln=? hcp=0 Paul Ridenour - 179 1 Ln=? hcp=8 Tiger Tony Tanet 4 - 221 2 Ln=? hcp=0 Ed Moores - 241 2 Ln=? hcp=5 Patrick Rogers - 226	Darrell Richmond - 202 Kevin Kullman - 186 Susan Schlink 2 - 264 Tiger Tony Tanet 4 - 202	Darrell Richmond - 243 Susan Schlink 2 - 229 Tournament Brack	** Finished ** <u>1. Darrell Richmon \$25</u> 2. Susan Schlink 2 \$10 et - Handicap - #8
1 <u>Ln=? hcp=19</u> Ashley Bollenbacher - 21 2 <u>Ln=? hcp=45</u> Amy Wierzbicki 2 - 194 2 <u>Ln=? hcp=0</u> Darrell Richmond - 219 3 <u>Ln=? hcp=0</u> Kevin Kullman - 222 3 <u>Ln=? hcp=58</u> Gayle Pischner - 219 4 <u>Ln=37</u> hcp=9 Ben Bennett - 188 4 <u>Ln=39</u> hcp=20 Susan Schlink 2 - 263 1 <u>Ln=? hcp=0</u> Paul Ridenour - 179 1 <u>Ln=? hcp=0</u> Paul Ridenour - 179 1 <u>Ln=? hcp=8</u> Tiger Tony Tanet 4 - 221 2 <u>Ln=? hcp=0</u> Ed Moores - 241 2 <u>Ln=? hcp=5</u> Patrick Rogers - 226 3 <u>Ln=? hcp=34</u> Cody West 2 - 176	Darrell Richmond - 202 Kevin Kullman - 186 Susan Schlink 2 - 264 Tiger Tony Tanet 4 - 202	Darrell Richmond - 243 Susan Schlink 2 - 229 Tournament Brack	** Finished ** <u>1. Darrell Richmon \$25</u> 2. Susan Schlink 2 \$10 et - Handicap - #8 ** Finished **
1 <u>Ln=? hcp=19</u> Ashley Bollenbacher - 21 2 <u>Ln=? hcp=45</u> Amy Wierzbicki 2 - 194 2 <u>Ln=? hcp=0</u> Darrell Richmond - 219 3 <u>Ln=? hcp=0</u> Kevin Kullman - 222 3 <u>Ln=? hcp=58</u> Gayle Pischner - 219 4 <u>Ln=37 hcp=9</u> Ben Bennett - 188 4 <u>Ln=39 hcp=20</u> Susan Schlink 2 - 263 1 <u>Ln=? hcp=0</u> Paul Ridenour - 179 1 <u>Ln=? hcp=8</u> Tiger Tony Tanet 4 - 221 2 <u>Ln=? hcp=8</u> Ed Moores - 241 2 <u>Ln=? hcp=5</u> Patrick Rogers - 226 3 <u>Ln=? hcp=34</u> Cody West 2 - 176 3 <u>Ln=? hcp=18</u> Dan Woloszyn - 208	Darrell Richmond - 202 Kevin Kullman - 186 Susan Schlink 2 - 264 Tiger Tony Tanet 4 - 202 Ed Moores - 300	Darrell Richmond - 243 Susan Schlink 2 - 229 Tournament Brack	** Finished ** <u>1. Darrell Richmon \$25</u> 2. Susan Schlink 2 \$10 et - Handicap - #8 ** Finished ** 1. Melvin Herrell \$25
1 <u>Ln=? hcp=19</u> Ashley Bollenbacher - 21 2 <u>Ln=? hcp=45</u> Amy Wierzbicki 2 - 194 2 <u>Ln=? hcp=0</u> Darrell Richmond - 219 3 <u>Ln=? hcp=0</u> Kevin Kullman - 222 3 <u>Ln=? hcp=58</u> Gayle Pischner - 219 4 <u>Ln=37</u> hcp=9 Ben Bennett - 188 4 <u>Ln=39</u> hcp=20 Susan Schlink 2 - 263 1 <u>Ln=? hcp=0</u> Paul Ridenour - 179 1 <u>Ln=? hcp=0</u> Paul Ridenour - 179 1 <u>Ln=? hcp=8</u> Tiger Tony Tanet 4 - 221 2 <u>Ln=? hcp=0</u> Ed Moores - 241 2 <u>Ln=? hcp=5</u> Patrick Rogers - 226 3 <u>Ln=? hcp=34</u> Cody West 2 - 176	Darrell Richmond - 202 Kevin Kullman - 186 Susan Schlink 2 - 264 Tiger Tony Tanet 4 - 202 Ed Moores - 300	Darrell Richmond - 243 Susan Schlink 2 - 229 Tournament Brack Ed Moores - 175	** Finished ** <u>1. Darrell Richmon \$25</u> 2. Susan Schlink 2 \$10 et - Handicap - #8 ** Finished ** 1. Melvin Herrell \$25









12 Squads to Choose From!

Shaun's Tournament

PRESENTS the 7th Annual 2010

<u>St. Patty's 9 Pin No Tap Tournament March 6th -21st</u>

Pick the Squad you want to Bowl: Friday's March 12th, 19th @ 10:30pm After Leagues, Saturday's. March 6th, 13th, 20th @ 2:30pm Sunday March 7th, 14th @ 3:00pm & 6:00pm, Sunday March 21st @ 12:30pm & 3:00pm & 6:00pm

Limited Lanes on some dates, Sign up Early. \$AVE Money by Bowling Multiple Squads, Discounts when you Re-Enter! **FS**:

RULES:

- 1. Bowl 3 Games of 9 Pin No Tap. Knocking Down 9 Pins on the 1st ball is a Strike.
- Open to Male and Female. Youth bowlers will be allowed to bowl, but ALL PRIZE MONEY WILL BE CONVERTED INTO SCHOLARSHIP MONEY THROUGH THE USBC S.M.A.R.T. PROGRAM. If a youth bowler fails to notify the tournament staff of their youth status, they will be disqualified, forfeit ALL prize money, and be turned into the USBC. You must fill out the USBC Waiver form, and be signed by the bowler and Parent / Legal Guardian.
- 3. Handicap is based on 90% of 200 Per Bowler using the highest book average from the 2008-2009 bowling season with 42 games or more. Averages are posted on <u>www.bowl.com</u>. If no average for the previous season, you must take the highest current average or take the highest average that is shown on bowl.com with 21 games or more. Please bring in a current league standing sheet for verification. If no average exists on bowl.com, you will bowl scratch. If you are 10 pins higher this season and under a 200 average, you must notify us. Failure to notify may result in a re-rate of average or disqualification. In the best interest of the tournament, The Tournament Director has the right to re-rate any ones average.
- 4. Youth Bowlers will use their Highest Current or Last Year's League Average with 21 games or more. And follow the rest of rule #3
- 5. In the interest of fairness to scratch bowlers, Games can exceed 300 w/handicap, but the maximum series score is 900 w/handicap.
- 6. Optional side pots will be available during all squads. \$5 Scratch and \$5 Handicap Brackets, \$8 Survival (covers both scratch and handicap), \$2 Mystery Pot 2nd Game only scratch score, and a \$5 Tournament Handicap Bracket
- 7. 300 Game Shares. \$5 entry per squad bowled. Each 300 Game bowled earns a Share. The more 300's you bowl, the more shares you win. If there is \$335 collected and there are 10-300 games, then each 300 game would be worth \$33.50 each. Like the Stock Market
- 8. This is not a sanctioned Tournament, but ALL USBC rules apply *except* bowling opposite handed. If you have a left and right handed average, you must use the higher of the two unless there is a visible injury or doctors notice that prevents you from using that hand
- 9. Tournament Payout will be done within 1 week of the last squad date or sooner depending on the time it takes to verify averages and double check score entry. Stay up to date on <u>www.BowlStardust.com</u> If you cash, it will be available for pick at Stardust Bowl III Front Desk. Checks can be mailed by request. Checks will be mailed after 30 days Final standings will be posted in the bowling center as well as on BowlStardust.com
- 10. ALL decisions made final by the Tournament Director. They have the right to re-rate bowlers averages and refuse entries if necessary.
- 11. Entry Fee: Pre-Pay by the Day BEFORE a Squad = \$25 per person, Walk In the Day of Tournament = \$35 per Person. You may Re-Enter as many times for \$20 per person, cash only once, but cash many times in the side pots!

12. Entry Fee Breakdown:	<u>\$20 or \$</u>	<u>25 or \$35</u>	Last No	Tap had
Prize Fund-	\$11 \$	\$15 \$21	Last No 372 Bowle	rs & 719 Find us on
Scratch Prize Fun	d- \$1 \$	\$1 \$1	372 Bowle w/Handic	ap was Facebook
Lineage-	\$6	\$6 \$6	w/Hanaic	Cash
Expenses-	\$2 \$	<u>3 \$7</u>	W/Handic Low to	Check out Past Tournament Results:
Totals-	\$20 or \$	25 or \$35		http://www.BowlStardust.com/StPattysDyer.htm
Estimated Handicap Prize	e Fund		F	Estimated Scratch Prize Fund
	13 th \$100 19 th \$	70 25 th \$40		1 st \$101 6 th \$26
	14 th \$95 20 th \$			2^{nd} \$84 7^{th} \$22
	15 th \$90 21 st \$			3 rd \$64
4 th \$350 10 th \$160				4 th \$45
5^{th} \$300 11^{th} \$140			¹ \$20	5 th \$30
	18 th \$75 24 th \$		\$10	1 in 60 Cash in Scratch
				in No Tap Tournament with 372 Bowlers
				und 1 in 8 Bowlers End Up Cashing Overall
0 0 x		v .	· · ·	
Name:			USBC Card	#:
Address:			_ City/State/Zip:	
Email:				Phone:
Sign up to get News on Upcom	ing Tournament and Cur	rent Tournament Sc	ore Updates sent by Email	
Current Highest Avg.	Book Avg. 2	.008-2009:	Bowling Ce	nter:
Circle your Bowling Day and	Fime:			
Sat 3/6 @ 2:30pm Sun.		Fri. 3/12 @	10:30pm after league	Sat. 3/13 @ 2:30pm
Sun 3/14@ 3pm or 6pm Fri.	3/19 @ 10:30pm	after league	Sat. 3/20 @ 2:30pm	Sun. 3/21 @ 12:30pm or 3pm or 6pm
Circle Entry Fee: \$25 Pre-Pay Da	w REFORE Sauad	\$35 Day of To	urnament \$20 Re-Ent	trv
	y DEI ONE Squaa			,